







MICRO HEAT PUMP - FEATURES

- Special focus on above ground pools.
- Heating mode.
- Galvanized painted case.
- Minimum temperature operating: 10° C
- Ultra silence
- Connectivity with Bluetooth and free APP
- 2 years warranty



















MICRO HEAT PUMP – OPTIONS

Technical Data

Models	HP2031DT3C
Power supply	220V – 240V 50Hz
Heating capacity kW Aire 27°C 80% -Agua 26°C	3,5
СОР	5,12
Heating capacity kW Aire 15°C 71% -Agua 26°C	2,23
СОР	3,53
Refrigerant	R32
Functionality	Only heating
Type of compressor	Rotary
Fun type	Axial
Display	Electronic display with 3 bottoms
Connectivity	Bluetooth
Max pool volume	<20







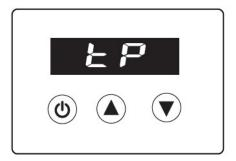
MICRO HEAT PUMP – OPERATING RANGE

	Heating mode
Outside temperature	+10°C – +40°C
Water temperature	+15°C – +40°C
Relative humidity	< 80%
Setting range for the set point	+15°C – +40°C



If the temperature or humidity does not correspond to these conditions, safety measures may be activated and the heat pump may no longer work.

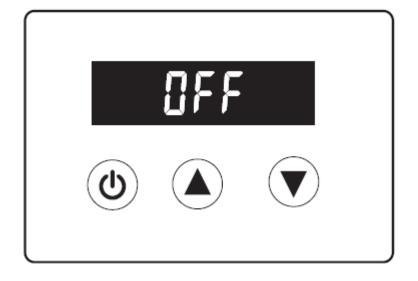
Below 10°C, the heat pump will stop functioning. When the operating limit is reached, the message "tP" appears on the control panel.







MICRO HEAT PUMP – ELECTRONIC CONTROL PANEL



(ம்) On/Off and Return button.

▲ Scroll up / +°C.

Scroll down / -°C.

Easy and intuitive user interface:

- 3 Bottoms
- Simplified menú
- Easy configuration





MICRO HEAT PUMP - CONNECTIVITY

Fast and easy connection with bluetooth – free APP

« EyesPool Inverter Connect »



















MICRO HEAT PUMP - APP "EyesPool Inverter Connect"

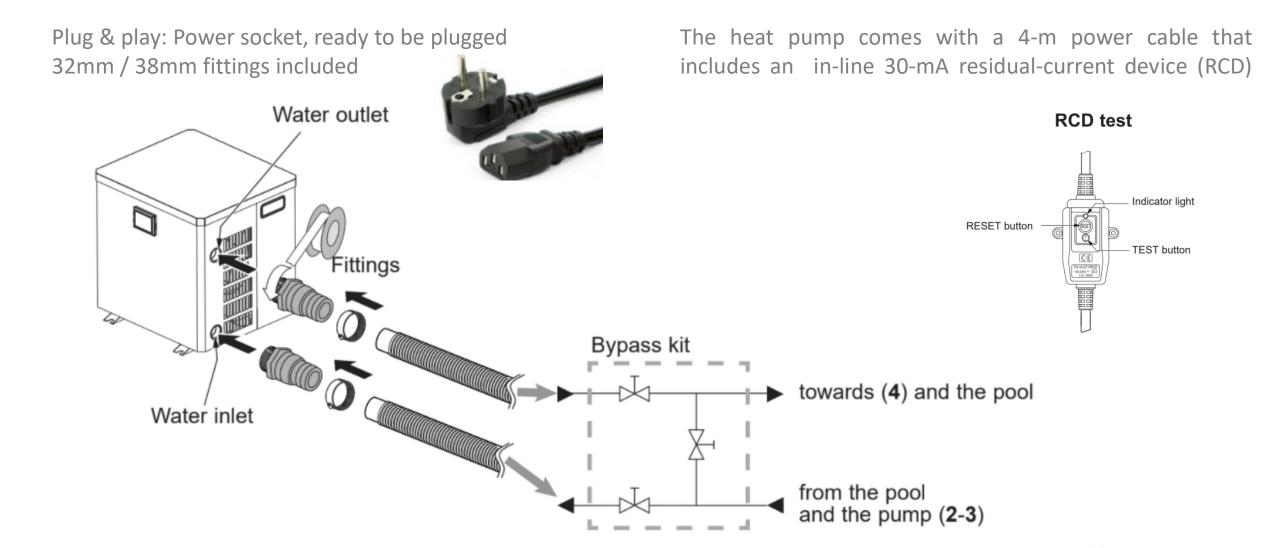


- Indicates status of the heat pump.
- Visualization and setting desired temperature:
 SET POINT
- Visualization of temperature of water at the inlet of heat pump.
- Visualization of temperature of water at the outlet out of heat pump.
- Brief 3 days meteo information.





MICRO HEAT PUMP – SAFETY INSTALLING





MICRO HEAT PUMP – WATER FLOW SETTING

IMPORTANT

A 2° temperature difference is always recommended (ΔT°)

